PewResearchCenter

THE U.S.-CHINA POWER SHIFT

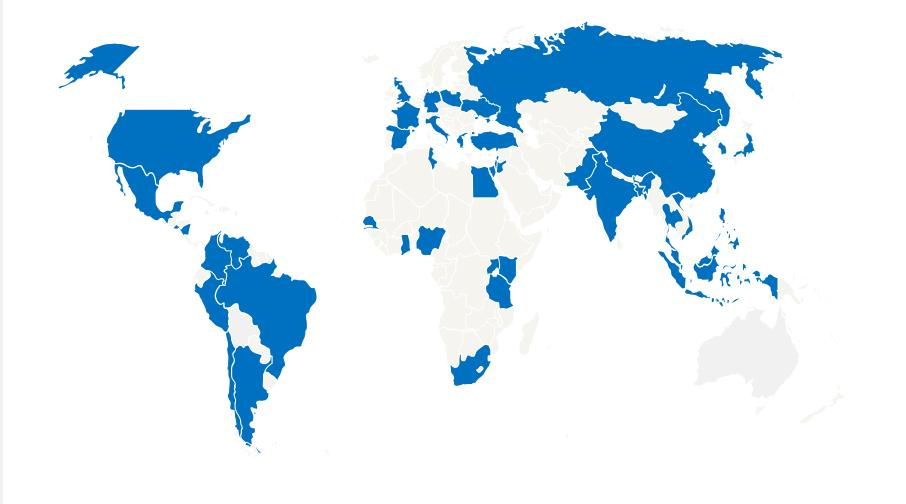
Bruce Stokes

Director, Global Economic Attitudes

Pew Research Center

- Funded largely by the Pew Charitable Trusts
- Non-profit, non-partisan "fact tank" in Washington
- Research areas
 - U.S. domestic politics
 - Media & news
 - Social trends
 - Religion and public life
 - Internet and technology
 - Hispanics
 - Global public opinion
- Since 2002, Pew has surveyed in 82 countries
- www.pewresearch.org

Countries Surveyed in 2014



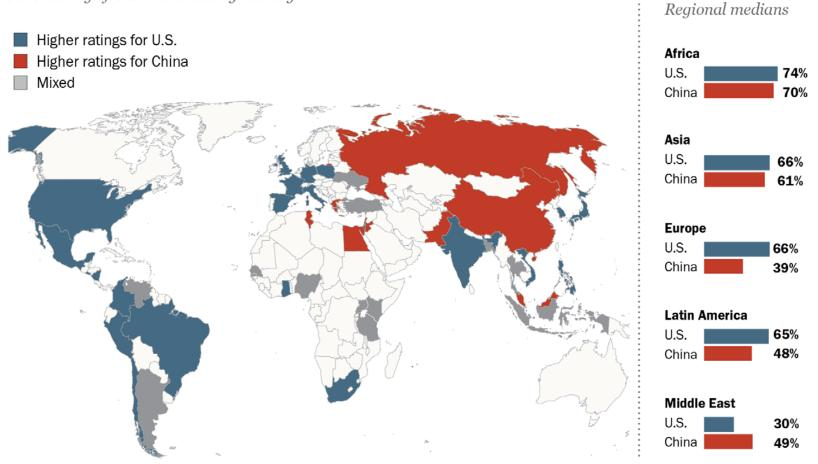
Methodology

- Surveys conducted across 44 countries from 17 March 2014 to 5 June 2014, totaling 48,643 respondents
- Based on nationally representative telephone and face-to-face interviews with adults 18 and older conducted under the direction of Princeton Survey Research Associates International
- The margin of sampling error for the complete set of weighted data is $\pm 3.1\% \pm 4.5\%$

AN EVOLVING GLOBAL VIEW OF THE U.S. & CHINA

U.S. Seen More Positively than China in Europe, Latin America, but Not in Middle East

Favorability of U.S. and China by country

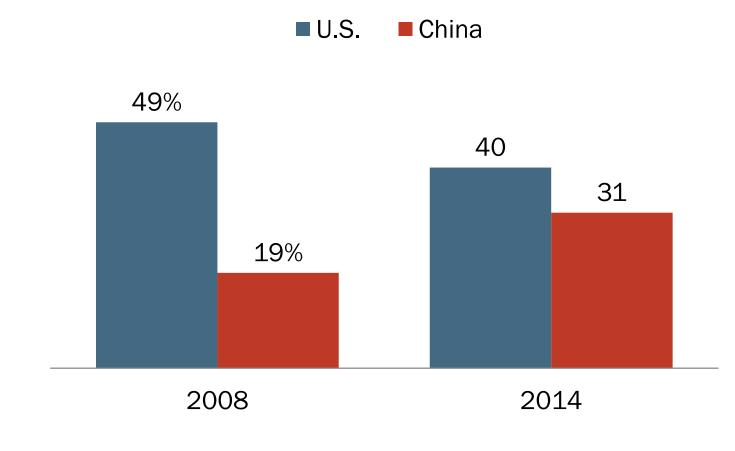


Note: China not included in Asia regional median rating for China. Russia and Ukraine not included in Europe median. Source: Spring 2014 Global Attitudes survey. Q15a-b.

PEW RESEARCH CENTER

But China Gaining on U.S. as Top Economic Power

Today, which one of the following do you think is the world's leading economic power?

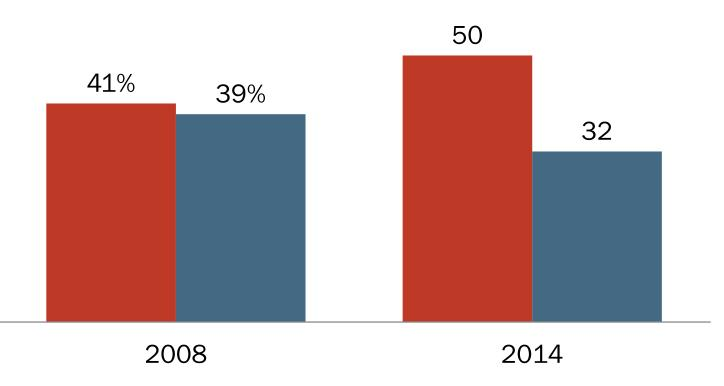


Note: Median percentages based on the 20 countries surveyed in both 2008 and 2014.

And China Seen Replacing the U.S. as World Superpower

Which comes closer to your view?

China will eventually/has replaced U.S.
China will never replace U.S.

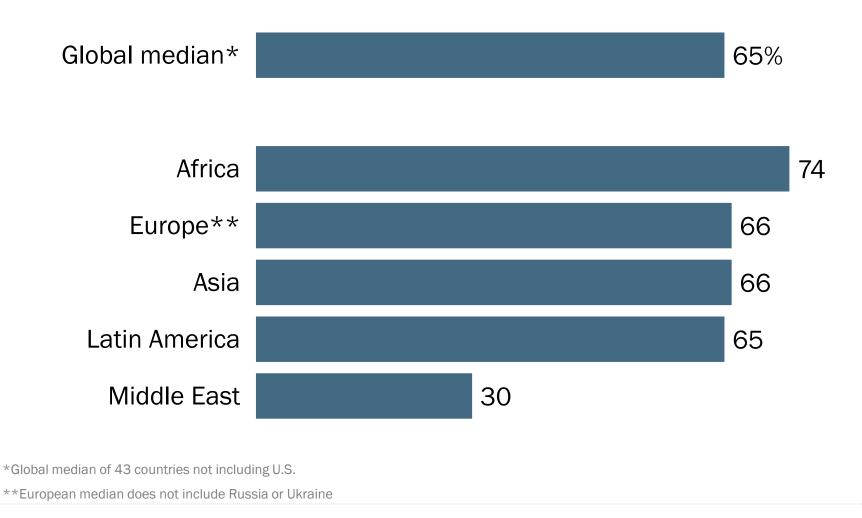


Note: Median percentages based on the 20 countries surveyed in both 2008 and 2014.

THE AMERICAN BRAND

Generally Favorable Views of the U.S., Except in Middle East

Median favorable views of the U.S.



Changing European Opinions of the U.S.

Favorable views of the U.S.

	2013	2014	13-14 Change
	%	%	
France	64	75	+11
UK	58	66	+8
Poland	67	73	+6
Italy	76	78	+2
Germany	53	51	-2
Spain	62	60	-2
Greece	39	34	-5

British on the Right Most Favorable Toward U.S.

	Favorable	Unfavorable	Don't know
	%	%	
Total	66	27	7
Male	64	30	6
Female	68	24	8
Left	59	37	4
Moderate	67	27	6
Right	70	22	7
18-29	71	23	6
30-49	63	29	8
50+	66	27	7

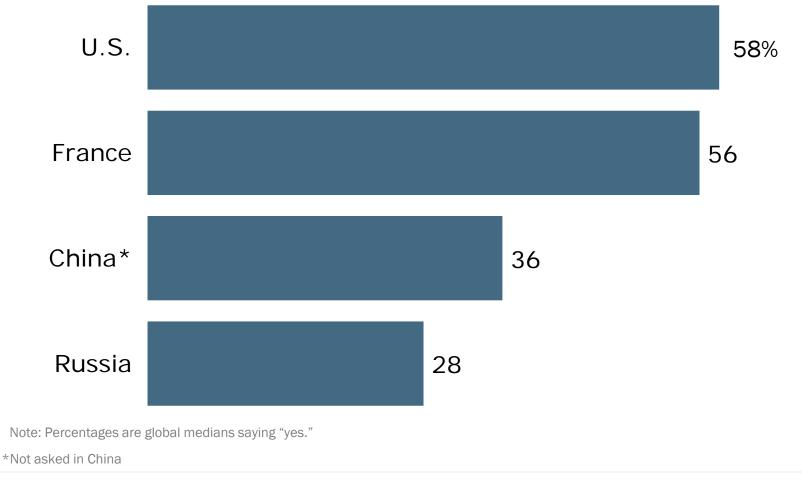
Strong But Declining European Confidence in Obama

Confidence in Obama to do the right thing in world affairs

	2009	2013	2014	09-14 Change
	%	%	%	
Germany	93	88	71	-22
Spain	72	54	58	-14
UK	86	72	74	-12
France	91	83	83	-8
Poland	62	49	55	-7
Italy		76	75	
Greece		35	27	

Most Say U.S. Respects Personal Freedoms

Does the government of _____ respect the personal freedoms of its people?



But That Faith in U.S. Eroding in Europe

Those who say the U.S. government respects the personal freedoms of its people

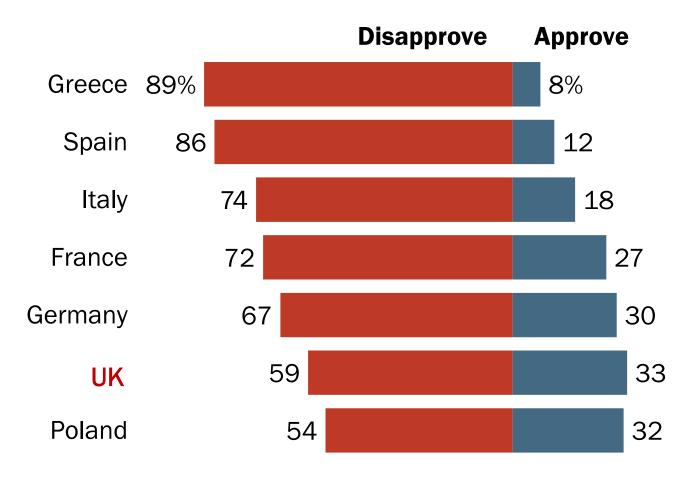
	2013	2014	Change
	%	%	
Global median	69	58	
Germany	81	58	-23
Russia	67	47	-20
Greece	58	43	-15
Spain	69	57	-12
France	80	69	-11
UK	75	65	-10
Italy	82	75	-7
Poland	76	72	-4

*Global median of 36 countries surveyed in both 2013 and 2014.

Europeans: Don't Monitor Me, My Leaders; Terrorists Are OK

	Unacceptable for U.S. to monitor foreign citizens	Unacceptable for U.S. to monitor foreign leaders	Unacceptable for U.S. to monitor U.S. citizens	Acceptable to monitor suspected terrorists
	%	%	%	%
Italy	76	47	63	88
France	88	83	82	75
Germany	87	90	78	70
Spain	87	73	82	70
UK	70	65	60	70
Poland	80	74	68	68
Greece	97	87	90	58

Widespread European Opposition to Drones

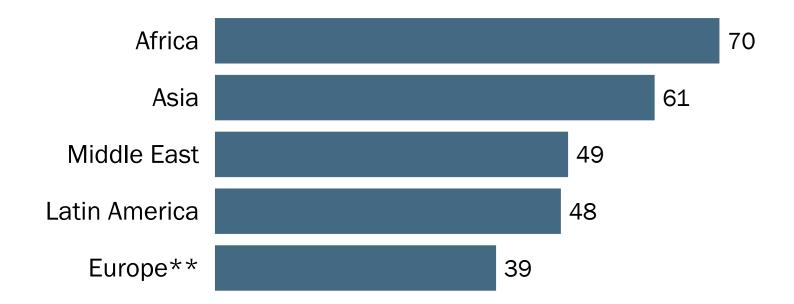


CHINA'S IMAGE

China Best Liked in Africa

Median favorable views of China



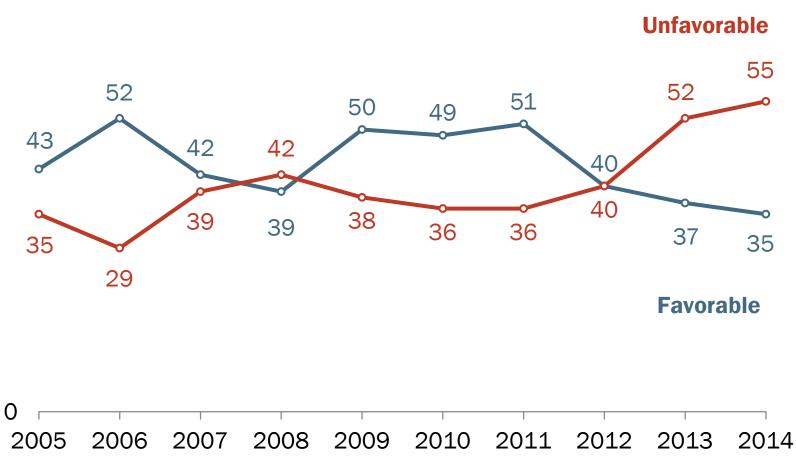


*Global median of 43 countries not including China.

**European median does not include Russia or Ukraine

China Favorability Down in U.S.

U.S. views of China

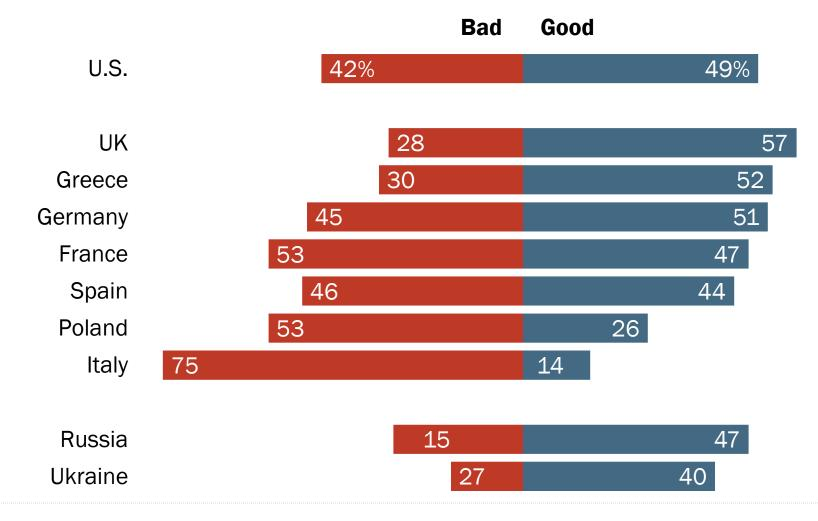


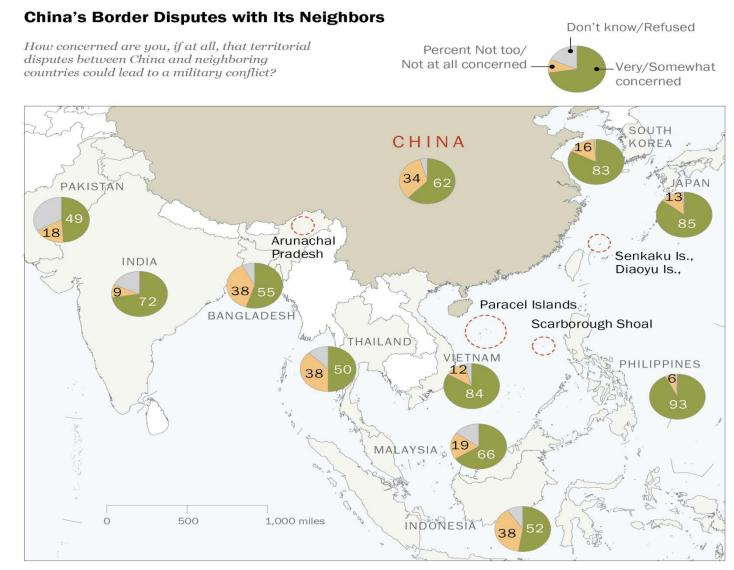
75%

July 15, 2014

Europeans Divided on China's Economy Being Good for Country

Overall, do you think China's growing economy is a good thing or a bad thing for our country?





Note: Don't know numbers not shown.

PEW RESEARCH CENTER

Which Country Is Greatest Ally/Threat?

Top choice (%)

<u>Views in:</u>	Ally	Threat
Bangladesh	U.S. (43%)	India (27%)
China	Russia (25)	U.S. (36)
India	U.S. (33)	Pakistan (45)
Indonesia	U.S. (28)	U.S. (25)
Japan	U.S. (62)	China (68)
Malaysia	China (27)	U.S. (26)
Pakistan	China (57)	U.S. (38)
Philippines	U.S. (83)	China (58)
South Korea	U.S. (68)	North Korea (36)
Thailand	U.S. (29)	Cambodia (11)
Vietnam	U.S. (30)	China (74)
U.S.	Britain (31)	Russia (23)

BALANCE OF POWER: U.S. VS. CHINA

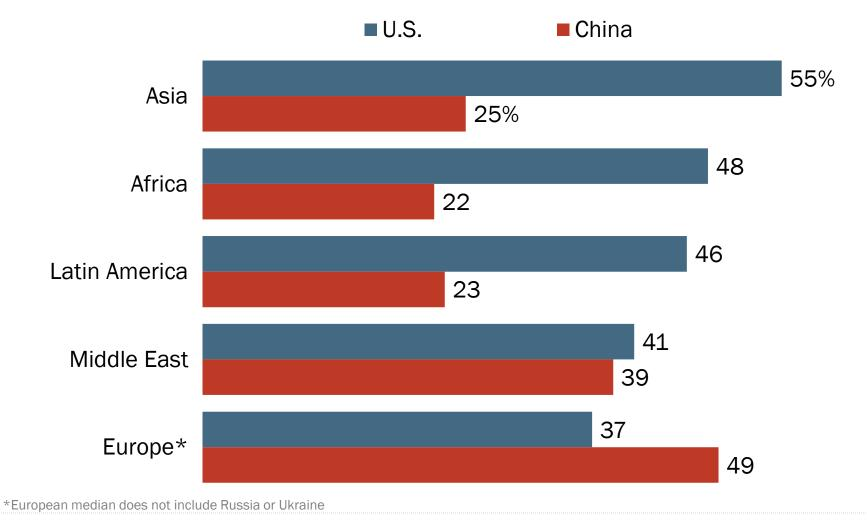
Most Europeans More Favorable Toward U.S. Than China

Favorable views of ...

	U.S.	China	Diff
	%	%	
Italy	78	26	+52
Poland	73	32	+41
France	75	47	+28
Germany	51	28	+23
Spain	60	39	+21
UK	66	47	+19
Greece	34	49	-15

Led by Asia, Most of World Still Sees U.S. as Top Economy

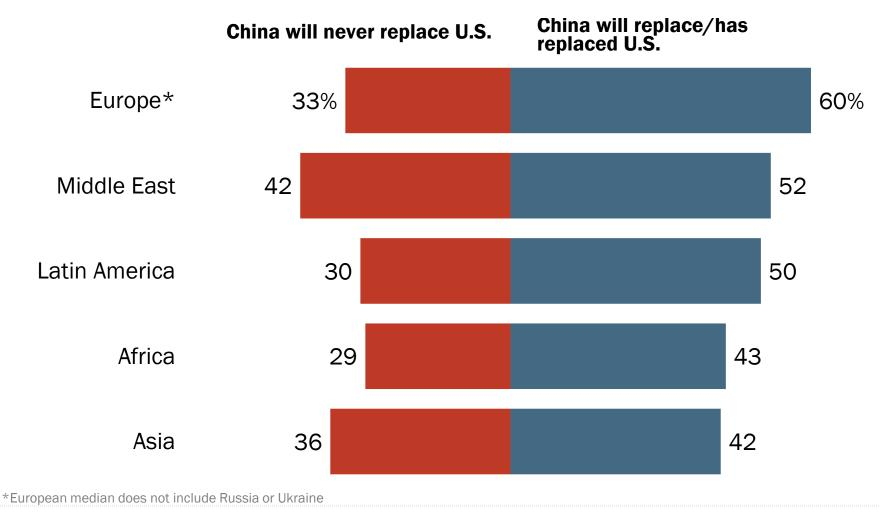
Regional median, naming each as world's leading economic power



July 15, 2014

Europe Confident China Has Replaced or Will Replace U.S.; Asia, Not So Sure

Regional medians, views of world's leading superpower



PewResearchCenter

All Pew Research Center reports and data are available online at <u>www.pewresearch.org</u>